

22-23 Climate Survey for Campus-based Staff

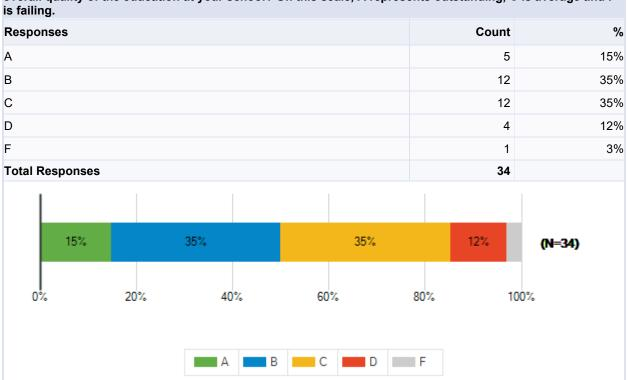
Survey Results

Lamar Consolidated High School

Lamar Consolidated ISD February 1 - 22, 2023



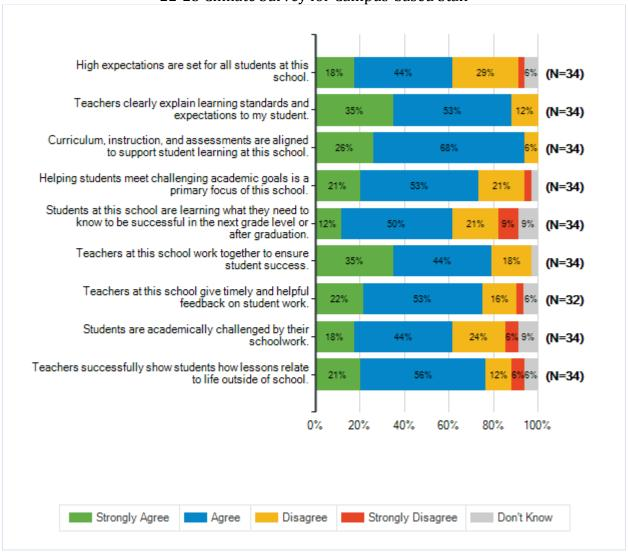
Students receive grades of A, B, C, D or F to report the quality of their work. What grade would you give the overall quality of the education at your school? On this scale, A represents outstanding, C is average and F is failing.



How strongly do you agree or disagree with each of the following statements?

Below are statements about the quality of education your students receive at this school. As you respond, please think about your experiences this school year.

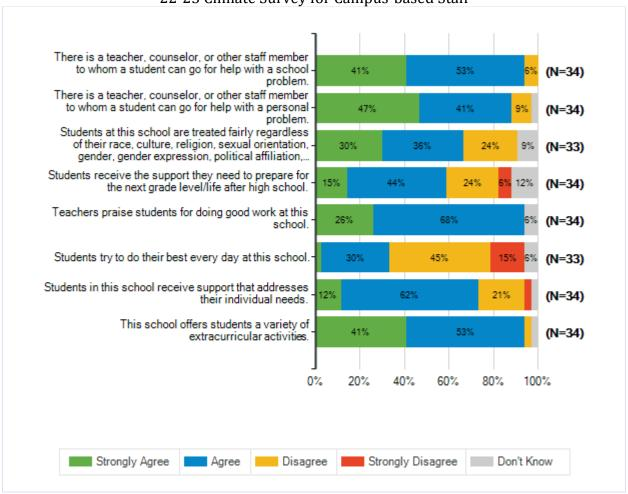
		Strongly Agree	Agree	Disagree	Strongly Disagree	Don't Know	Total Responses
	High expectations are set for	6	15	10	1	2	
(a)	High expectations are set for all students at this school.	18%	44%	29%	3%	6%	34
	Teachers clearly explain	12	18	4	0	0	
(b)	learning standards and expectations to my student.	35%	53%	12%	0%	0%	34
	Curriculum, instruction, and	9	23	2	0	0	
(c)	assessments are aligned to support student learning at this school.	26%	68%	6%	0%	0%	34
	Helping students meet	7	18	7	1	1	
(d)	challenging academic goals is a primary focus of this school.	21%	53%	21%	3%	3%	34
	Students at this school are learning what they need to	4	17	7	3	3	
(e)	know to be successful in the next grade level or after graduation.	12%	50%	21%	9%	9%	34
	Teachers at this school work	12	15	6	0	1	
(f)	together to ensure student success.	35%	44%	18%	0%	3%	34
	Teachers at this school give	7	17	5	1	2	
(g)	timely and helpful feedback on student work.	22%	53%	16%	3%	6%	32
	Students are academically	6	15	8	2	3	
(h)	challenged by their schoolwork.	18%	44%	24%	6%	9%	34
	Teachers successfully show	7	19	4	2	2	
(i)		21%	56%	12%	6%	6%	34



How strongly do you agree or disagree with each of the following statements?

Below are statements about the support students receive at school. As you respond, please think about your experiences this school year.

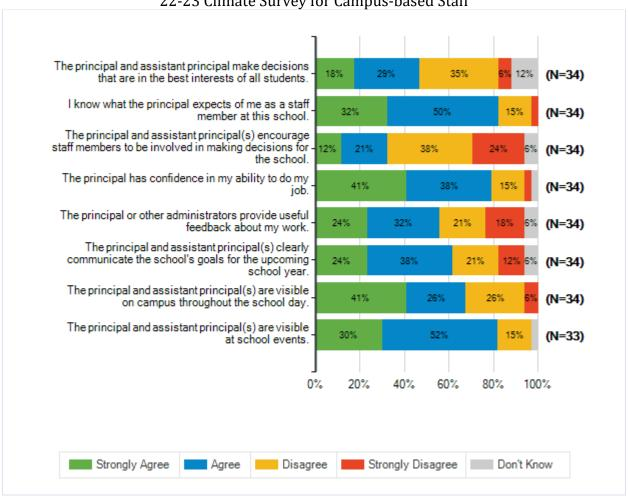
,	ir experiences this school ye						
		Strongly Agree	Agree	Disagree	Strongly Disagree	Don't Know	Total Responses
, ,	There is a teacher, counselor, or other staff member to	14	18	2	0	0	
(a)	whom a student can go for help with a school problem.	41%	53%	6%	0%	0%	34
	There is a teacher, counselor, or other staff member to	16	14	3	0	1	
(b)	whom a student can go for help with a personal problem.	47%	41%	9%	0%	3%	34
	Students at this school are treated fairly regardless of their race, culture, religion, sexual orientation, gender, gender expression, political affiliation, physical appearance or ability.	10	12	8	0	3	
(c)		30%	36%	24%	0%	9%	33
	Students receive the support they need to prepare for the	5	15	8	2	4	
(d)	next grade level/life after high school.	15%	44%	24%	6%	12%	34
	Teachers praise students for	9	23	0	0	2	
(e)	doing good work at this school.	26%	68%	0%	0%	6%	34
	Students try to do their best	1	10	15	5	2	
(f)	every day at this school.	3%	30%	45%	15%	6%	33
	Students in this school	4	21	7	1	1	
(g)	receive support that addresses their individual needs.	12%	62%	21%	3%	3%	34
	This school offers students a	14	18	1	0	1	
(h)	variety of extracurricular activities.	41%	53%	3%	0%	3%	34

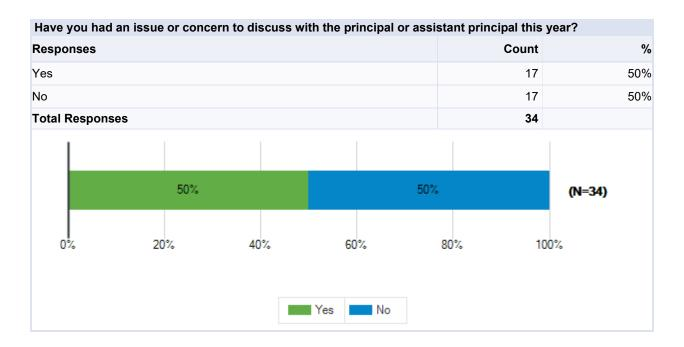


How strongly do you agree or disagree with each of the following statements?

Below are statements related to your school's leadership. As you respond, please think about your experiences this school year.

		Strongly Agree	Agree	Disagree	Strongly Disagree	Don't Know	Total Responses
	The principal and assistant principal make decisions that	6	10	12	2	4	
(a)	are in the best interests of all students.	18%	29%	35%	6%	12%	34
	I know what the principal	11	17	5	1	0	
(b)	expects of me as a staff member at this school.	32%	50%	15%	3%	0%	34
	The principal and assistant principal(s) encourage staff members to be involved in making decisions for the school.	4	7	13	8	2	
(c)		12%	21%	38%	24%	6%	34
) The principal has confidence in my ability to do my job.	14	13	5	1	1	
(d)		41%	38%	15%	3%	3%	34
	The principal or other	8	11	7	6	2	
(e)	administrators provide useful feedback about my work.	24%	32%	21%	18%	6%	34
	The principal and assistant principal(s) clearly	8	13	7	4	2	
(f)	communicate the school's goals for the upcoming school year.	24%	38%	21%	12%	6%	34
	The principal and assistant	14	9	9	2	0	
(g)	principal(s) are visible on campus throughout the school day.	41%	26%	26%	6%	0%	34
	The principal and assistant	10	17	5	0	1	
(h)	principal(s) are visible at school events.	30%	52%	15%	0%	3%	33

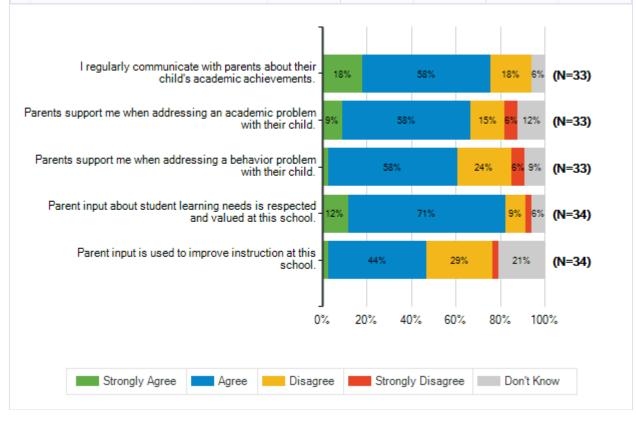




		Strongly Agree	Agree	Disagree	Strongly Disagree	Don't Know	Total Responses
	ha ar aha waa ayailahla ta	4	11	2	0	0	
a)	he or she was available to talk to you.	24%	65%	12%	0%	0%	17
	he or she was courteous	5	8	4	0	0	
o)	and listened to your concerns.	29%	47%	24%	0%	0%	17
	he or she responded to	5	8	2	1	1	
2)	your concerns in a professional manner.	29%	47%	12%	6%	6%	17
	he or she resolved your	4	1	8	3	1	
(k	he or she resolved your concerns.	24%	6%	47%	18%	6%	17
						· ·	
	he or she wa	as available t	o talk to you	24%	65%	12% (N=17)
	he or she was court	eous and list	ened to your _ concerns.	29%	47%	24% (N=17)
	he or she respon	ded to your c	concerns.	29%	47% 47%	24% (•
	he or she respon	ded to your c	concerns.] oncerns in a onal manner.			12% 6%6% (•
	he or she respon	ded to your c professio	concerns.] oncerns in a onal manner.	29%	47%	12% 6%6% (N=17)
	he or she respon	ded to your c professio	concerns.] oncerns in a onal manner.	29% 24% 6%	47%	12% 6%6% (N=17) N=17)

How strongly do you agree or disagree with each of the following statements? Below are statements related to family engagement. As you respond, please think about your experiences this school year.

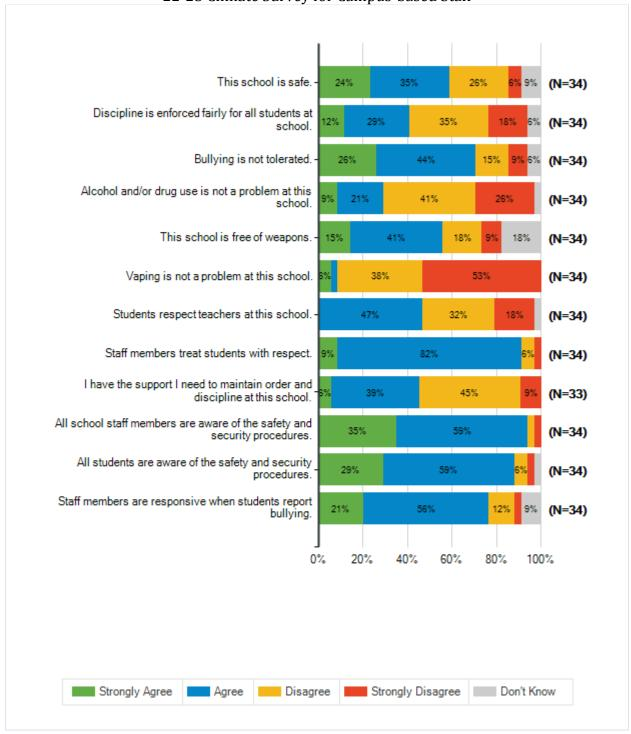
		Strongly Agree	Agree	Disagree	Strongly Disagree	Don't Know	Total Responses
	I regularly communicate with	6	19	6	0	2	
(a)) parents about their child's academic achievements.	18%	58%	18%	0%	6%	33
	Parents support me when addressing an academic problem with their child.	3	19	5	2	4	
(b)		9%	58%	15%	6%	12%	33
	Parents support me when addressing a behavior problem with their child.	1	19	8	2	3	
(c)		3%	58%	24%	6%	9%	33
	Parent input about student	4	24	3	1	2	
(d)	learning needs is respected and valued at this school.	12%	71%	9%	3%	6%	34
	Parent input is used to	1	15	10	1	7	
(e)) improve instruction at this school.	3%	44%	29%	3%	21%	34



How strongly do you agree or disagree with each of the following statements?

Below are statements related to safety and behavior. As you respond, please think about your experiences this school year.

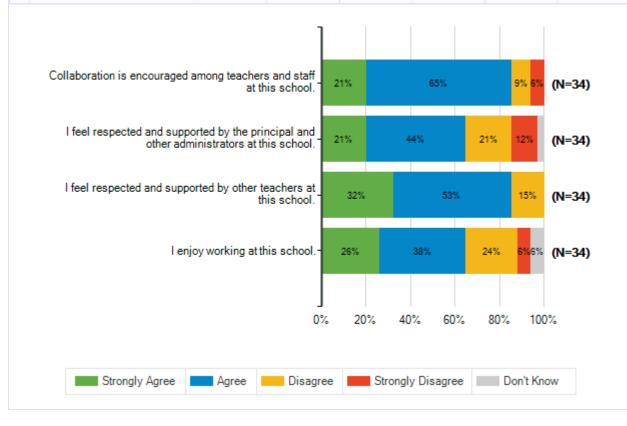
this	s school year.	_				-	
		Strongly Agree	Agree	Disagree	Strongly Disagree	Don't Know	Total Responses
		8	12	9	2	3	
(a)	This school is safe.	24%	35%	26%	6%	9%	34
	Discipling is enforced fairly for	4	10	12	6	2	
(b)	Discipline is enforced fairly for all students at school.	12%	29%	35%	18%	6%	34
		9	15	5	3	2	
(c)	Bullying is not tolerated.	26%	44%	15%	9%	6%	34
	Alcohol and/or drug uso is not	3	7	14	9	1	
(d)	Alcohol and/or drug use is not a problem at this school.	9%	21%	41%	26%	3%	34
	This school is free of	5	14	6	3	6	
(e)	weapons.	15%	41%	18%	9%	18%	34
	Vaping is not a problem at this school.	2	1	13	18	0	
(f)		6%	3%	38%	53%	0%	34
	Students respect teachers at	0	16	11	6	1	
(g)	this school.	0%	47%	32%	18%	3%	34
	Staff members treat students	3	28	2	1	0	
(h)	Staff members treat students with respect.	9%	82%	6%	3%	0%	34
	I have the support I need to	2	13	15	3	0	
(i)	maintain order and discipline at this school.	6%	39%	45%	9%	0%	33
	All school staff members are	12	20	1	1	0	
(j)	aware of the safety and security procedures.	35%	59%	3%	3%	0%	34
	All students are aware of the	10	20	2	1	1	
(k)	safety and security procedures.	29%	59%	6%	3%	3%	34
	Staff members are	7	19	4	1	3	
(I)	responsive when students report bullying.	21%	56%	12%	3%	9%	34



How strongly do you agree or disagree with each of the following statements? Below are statements about how your school operates. As you respond, please think about your experiences this school year. **Strongly** Strongly Total **Agree** Disagree **Don't Know** Disagree **Agree** Responses 4 8 15 4 1 (a) My instructional materials are in good condition. 32 13% 47% 25% 13% 3% 3 I have the materials I need — 2 10 1 16 (b) such as textbooks, computers 32 and visual aids — to 6% 31% 9% 3% 50% effectively teach my classes. 5 18 6 3 2 (c) My school is kept clean. 34 15% 53% 18% 9% 6% This school is well-5 16 4 0 maintained, with working air (d) conditioning and heat, 34 12% 0% 15% 47% 26% adequate lighting, and wellkept grounds. My instructional materials are in good condition. - 13% 25% 47% (N=32)I have the materials I need - such as textbooks. computers and visual aids - to effectively teach my -31% 50% (N=32)classes. My school is kept clean. -53% (N=34)This school is well-maintained, with working air conditioning and heat, adequate lighting, and 26% (N=34)well-kept grounds. 0% 20% 40% 60% 80% 100% Agree Strongly Agree Disagree Strongly Disagree Don't Know

How strongly do you agree or disagree with each of the following statements? Below are statements related to faculty relations and support. As you respond, please think about your experiences this school year. Strongly

		Strongly Agree	Agree	Disagree	Strongly Disagree	Don't Know	Total Responses
	Collaboration is encouraged	7	22	3	2	0	
(a)) among teachers and staff at this school.	21%	65%	9%	6%	0%	34
	I feel respected and	7	15	7	4	1	
(b)	supported by the principal and other administrators at this school.	21%	44%	21%	12%	3%	34
	I feel respected and	11	18	5	0	0	
(c)	supported by other teachers at this school.	32%	53%	15%	0%	0%	34
		9	13	8	2	2	
(d)	(d) I enjoy working at this school.	26%	38%	24%	6%	6%	34



How strongly do you agree or disagree with each of the following statements? Below are additional statements about staff support. As you respond, please think about your experiences this school year. **Strongly** Strongly **Total Agree** Disagree **Don't Know Agree** Disagree Responses There is someone I can go to 12 18 3 0 1 (a) in my department/school to help me with a school 34 35% 9% 0% 3% 53% problem. 2 17 4 There is someone I can go to (b) in my school/district to help 34 15% 50% 18% 6% 12% me with a personal problem. 15 9 2 1 My principal/direct supervisor (c) interacts with me on a regular 18% 33 45% 27% 6% 3% basis. 7 13 11 2 0 (d) My principal/direct supervisor is available when needed. 33 21% 39% 33% 6% 0% 6 24 3 0 1 (e) I ask for help when I need it. 34 18% 71% 9% 0% 3% There is someone I can go to in my department/school 35% 53% (N=34)to help me with a school problem. There is someone I can go to in my school/district to 15% 50% (N=34)help me with a personal problem. My principal/direct supervisor interacts with me on a 18% 45% (N=33)regular basis. My principal/direct supervisor is available when 21% 39% 33% (N=33)needed. l ask for help when I need it. -71% (N=34)

0%

Disagree

20%

40%

Strongly Disagree

60%

80%

Don't Know

100%

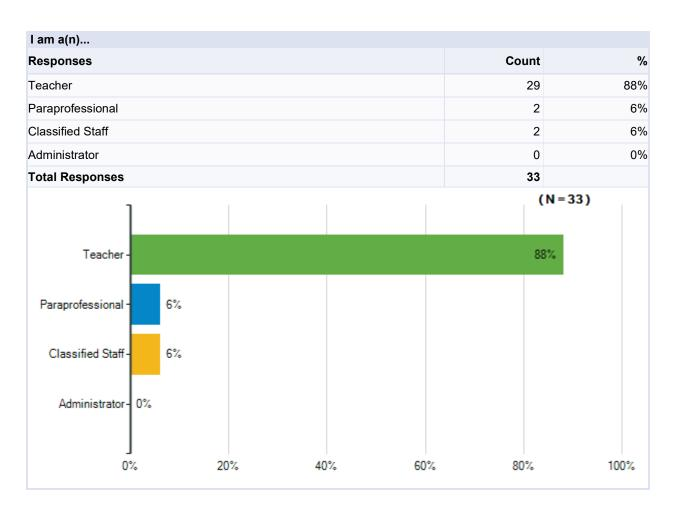
Strongly Agree

Agree

How strongly do you agree or disagree with each of the following statements? Below are additional statements about the professional development you have received throughout your time with Lamar CISD. **Strongly** Strongly Total **Agree** Disagree **Don't Know** Responses **Agree** Disagree 3 17 0 13 1 LCISD offers quality (a) professional development 34 9% 50% 38% 3% 0% opportunities. I have been provided with 7 professional development 20 6 1 0 (b) opportunities and/or training to meet the current 34 21% 59% 18% 3% 0% requirements and expectations of my job. 2 0 7 24 1 I feel prepared to meet the 34 needs of my students. 21% 0% 71% 6% 3% 15 11 0 I am provided resources to (d) meet the needs of my 34 21% 44% 32% 0% 3% students. LCISD offers quality professional development 50% 38% (N=34)opportunities. I have been provided with professional development opportunities and/or training to meet the current -21% 59% 18% (N=34)requirements and expectations of my job. I feel prepared to meet the needs of my students. -21% 71% (N=34)I am provided resources to meet the needs of my 21% 44% 32% (N=34)students. 0% 20% 40% 60% 80% 100% Strongly Agree Disagree Strongly Disagree Don't Know Agree

Overall Perceptions of Equity Thinking about Lamar CISD, how strongly do you agree or disagree with each of the following statements? Strongly Strongly **Total** Agree Disagree **Don't Know** Agree Disagree Responses 6 14 9 4 1 All students have equitable (a) access and opportunity to 34 18% 41% 26% 3% 12% succeed. 7 7 15 4 1 The district distributes (b) resources equitably to all 34 12% 3% 21% 44% 21% schools in the district. The district equitably 6 11 13 1 2 represents students and (c) families of diverse 33 18% 33% 39% 3% 6% backgrounds. 3 11 15 1 4 (d) The district treats students equitably. 34 9% 32% 44% 3% 12% 2 16 10 1 5 Curriculum materials are 34 culturally diverse. 6% 47% 29% 3% 15% All students have equitable access and opportunity to 18% 41% 26% 12% (N=34)succeed. The district distributes resources equitably to all 44% 12% 21% (N=34)schools in the district. The district equitably represents students and 18% 39% (N=33)families of diverse backgrounds. The district treats students equitably. - 9% 32% 44% (N=34)Curriculum materials are culturally diverse. -5% 47% 29% 15% (N=34)0% 20% 40% 60% 80% 100% Strongly Agree Agree Disagree Strongly Disagree

Culture and Climate Thinking about your school, how strongly do you agree or disagree with each of the following statements? Strongly Strongly Total Agree Disagree **Don't Know** Agree Disagree Responses School leaders and staff at 21 0 0 2 11 (a) my student's school are welcoming to families of all 34 62% 32% 0% 0% 6% cultures. 2 School leaders and staff at 20 0 11 1 my student's school are 34 welcoming to families of all 32% 59% 3% 0% 6% economic backgrounds. School leaders and staff at 11 19 0 0 4 my student's school are welcoming to families of all 34 32% 0% 0% 12% 56% races/ethnicities. School leaders and staff at 12 19 0 0 3 my student's school are 34 welcoming to families of all 35% 56% 0% 0% 9% religions. School leaders and staff at 11 18 2 0 3 my student's school are (e) welcoming to families who 34 32% 53% 6% 0% 9% speak languages other than English. School leaders and staff at my student's school are 32% 62% (N=34)welcoming to families of all cultures. School leaders and staff at my student's school are 32% 59% welcoming to families of all economic backgrounds. School leaders and staff at my student's school are 32% 56% welcoming to families of all races/ethnicities. (N=34)School leaders and staff at my student's school are 35% 56% 9% (N=34)welcoming to families of all religions. School leaders and staff at my student's school are welcoming to families who speak languages other than -32% 53% (N=34)English. 0% 20% 40% 60% 80% 100% Strongly Agree Agree Disagree Strongly Disagree Don't Know

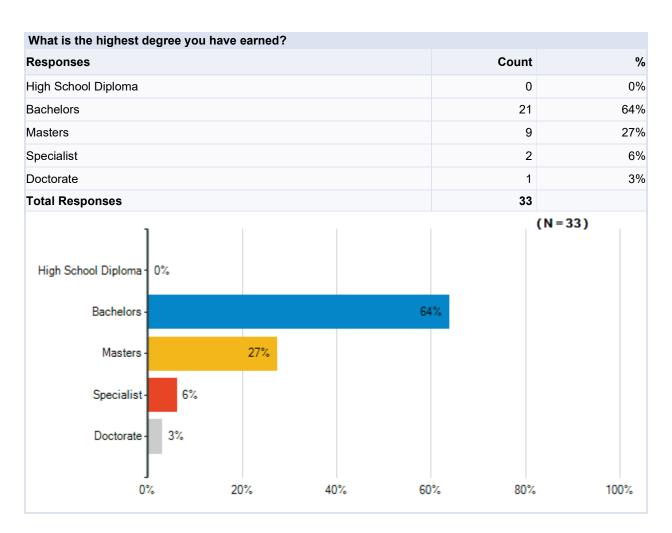


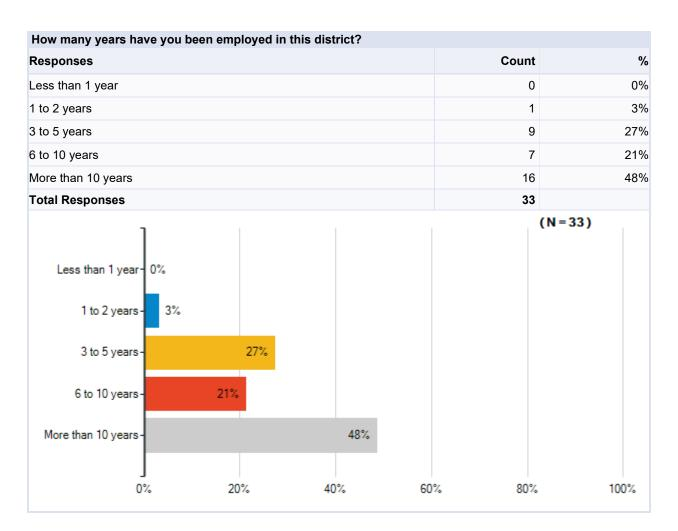
Responses				Count	C
Pre-Kindergarten				0	0,
-					
Kindergarten				0	0
Grade 1				0	0
Grade 2				0	0'
Grade 3				0	0
Grade 4				0	0
Grade 5				0	0
Grade 6				0	0
Grade 7				0	0'
Grade 8				1	4
Grade 9				18	64
Grade 10				23	82
Grade 11				23	82
Grade 12				23	82
Total Unique Responses				28	
Total Responses				88	
Pre-Kindergarten - 0% Kindergarten - 0% Grade 1 - 0% Grade 2 - 0% Grade 3 - 0% Grade 4 - 0% Grade 5 - 0% Grade 6 - 0% Grade 7 - 0% Grade 9 - 4% Grade 10 - 6			64%	82% 82%	8)
Grade 11 -				82% 82%	
0%	20%	40%	60%	80%	100%

Note: Multiple answers per participant possible. Percentages added may exceed 100 since a participant may select more than one answer for this question.

What subject areas do you teach? Responses		Count	%
Language Arts		3	
Mathematics		6	22%
Science		4	15%
Social Studies		6	
Foreign Languages		1	4%
Art, Music, Other Performing Arts		1	4%
•			
Special Education		3	
English Language Learners		0	
Physical Education		2	7%
Career/Vocational		5	19%
Not Applicable		0	0%
Other (Please specify)		1	4%
Total Unique Responses		27	
Total Responses		32	
Language Arts - 11% Mathematics - 22% Science - 15% Social Studies - 22% Foreign Languages - 4% Art, Music, Other Performing Arts - 4% Special Education - 11% English Language Learners - 0% Physical Education - 7% Career/Vocational - 19% Not Applicable - 0% Other (Please specify) - 4%			(N = 27)
0% 20	% 40%	60% 80	% 100%

Note: Multiple answers per participant possible. Percentages added may exceed 100 since a participant may select more than one answer for this question.





Responses		Count	%
Asian		2	7%
Native Hawaiian or Pacific Islander		0	0%
Black or African American		5	17%
Multi-Racial		4	13%
Hispanic or Latino		2	7%
White		17	57%
American Indian and Alaska Native		0	0%
Total Responses		30	
Native Hawaiian or Pacific Islander - 0% Black or African American- Multi-Racial - 13 Hispanic or Latino - 7	%		
White -	57%		

0%

20%

40%

80%

100%

60%